
## **BridgetQ Photography**

Photography for the life in your life!
- celebrating love, light, energy and joy -



CONGRATULATIONS ON YOUR ENGAGEMENT!


## You're getting married! —Now what?

I created the following guide to give you an overview of what it's like to work with me and to share more information about the collections and optional add-ons I offer. If you have any additional questions or concerns after reading through it, please don't hesitate to reach out via email.

First of all, a huge congratulations on finding your person! As a wedding photographer for incredible

couples like you, I'm honored and delighted that you'd consider me to play even a small, but important part, in your epic love story.

This time in your life is definitely exciting, but wedding planning can also be stressful and overwhelming. As a wedding photographer, I'm not just here to do a job—I'm here to act as a resource and advocate, supporting you both individually and as a couple.



#### THE EXPERIENCE

## A simple, stress-free process from initial inquiry to grand exit!

If you love the final photos I deliver but don't love the experience behind them, I haven't done my job! When you look at your wedding photos, I hope you'll fondly remember how well we worked together, and how comfortable you felt in front of the camera. I prioritize communication, connection, and clear expectations throughout the process, so you'll know exactly what to expect each step of the way, freeing you up to focus on the most important moments of your big day.

#### THE PROCESS

## Let's break it down

#### . Step 1: Coffee Talk

After reading through this guide, the next step is to book a consultation with me (Zoom or in person) to discuss your needs, get to know each other, and chat about which collection is right for you.

#### Step 2: Make Things Official!

If we're a good fit and you'd like to move forward, I'll send you some paperwork to make our partnership official. Once you submit it, your date is secured on my calendar and you can breathe a sigh of relief knowing we're going to make some wedding magic happen!

#### Step 3: Engagement Session

Sometimes, in the middle of wedding planning, all the details can make us forget that the real reason you're doing all this is to celebrate your love for one another. So let's take some time to spend a few hours doing JUST THAT! Your engagement session is also a great opportunity to get comfortable with me and my camera, and to practice taking pictures together. Plus, you can use the photos for Save the Dates, wedding websites, and more!

#### Step 4: Get Prepped

During the weeks and months leading up to your wedding, I can act as a resource, offering vendor recommendations, tips and tricks, and more. If you choose a collection with an engagement session, we'll schedule it for a few months before your wedding. About 2 weeks before the wedding we will have a Zoom or in-person meeting to talk about the schedule and final details of the day.

#### Step 5: Cue the Wedding Bells - Let's Do This!

The big day has finally arrived. It's going to be amazing! I will arrive to you prepped on locations, lighting and details so that I'm ready to handle the whole shebang. Thanks to all the planning and prep we've done, you can simply relax and enjoy the moment while I do my thing! Your wedding day will go by so fast (I know from experience!), so make sure you take some time to enjoy even the littlest moments together.

#### Step 6: Gallery Delivery

I'll send you a few sneak peek photos within a few days of your wedding to get you excited, then your full gallery will be delivered 6-8 weeks later. You can download and print them yourself, or I can create an heirloom-quality photo album for you. Pro tip: Plan a date night with your new spouse to look through the photos together and relive the joy of that day all over again!

#### DAY OF DETAILS

## What to expect on your wedding day

The more thorough planning we do beforehand, the more you can go on 'autopilot' the day of your wedding and simply stay present! I've created a sample timeline below to help you visualize the flow of your wedding day as it pertains to photography. We'll chat about any unique needs/wishes you may have on your consult call, and then we'll go over your timeline together several weeks before your wedding to make sure we're on the same page and ready to go.



12:30-1:15 Bridal Details
Flat lays, rings, invitations, etc.



2:00 First Look
Couple's first moment seeing each other



1:15-1:45 Bridal Party Prep Getting ready, hair, makeup, dress, etc.



2:15-2:45 Couple Portraits
Candid and posed photos of the two of you



2:45-3:30 Bridal Party Portraits
Bride with her bridesmaids and groom with his
groomsmen. Let's have FUN!



3:30-4:00 Bride in "Hiding" Bride waiting to walk to the ceremony



3:30-3:50 Reception Details Champagne glasses, centerpieces, guests, etc.



4:00-4:30 Ceremony The big "I do"!



4:30-5:00 Family Portraits
Photos with both sides of your families



5:00-5:30 A few "Just Married" Portraits

Your first intimate moments as husband and wife. With time left to catch the tail end of cocktail hour!



6:00 Reception Begins!


Dance floor, food, cake cutting, party!



10:30 Couple Exits to

Honeymoon

Sparkler tunnel, adoring crowd, driving off into the sunset



#### THE COLLECTIONS

## You have a dream for your wedding. I can help you relive the dream, long after you say 'I do.'

I offer three different wedding collections to meet a variety of needs. With years of experience as a photographer and countless weddings under my belt, you can rest easy knowing that no matter which collection you choose, your big day is in good hands and your final photographs will be images that will captivate you for a lifetime.

#### THE COLLECTIONS



### Everything I Do

This collection is perfect for the couple planning a larger wedding, or who wants images of every last expression and beautiful detail. You'll get an engagement session plus 10 full hours of coverage by two photographers (myself and a trusted colleague) on your wedding day.

Here's what you'll get:

- Engagement Session
- 10 Hours of coverage
- Second photographer
- Lighting Assistant
- 3-5 Cinemagraphs
- Preview within 72 hours
- Wedding Slideshow
- Online Gallery
- Personalized Flash Drive
- Digital print release

\$6,000



#### I Do

This collection is perfect for the couple planning a mid- to large-sized wedding. You'll get an engagement session plus 8 full hours of coverage on your wedding day.

Here's what you'll get:

- Engagement Session
- 8 Hours of coverage
- Lighting Assistant
- 1-3 Cinemagraphs
- Preview within 72 hours
- Online Gallery
- Personalized Flash Drive
- Digital print release



## I Simply Do

This collection is perfect for the couple planning a smaller, more intimate wedding who wants photos of the main events and moments, but doesn't need photos of every last little detail.

Here's what you'll get:

- 6 hours of coverage
- 1 Cinemagraph
- Preview within 72 hours
- · Online gallery
- Personalized Flash Drive
- Digital print release

\$4,600

\$3,200



# Need something else?

YOUR WISH IS MY COMMAND!

I offer additional a la carte add-ons to meet your needs. We can chat about each of these options in more detail on our consultation call, and add them to your collection if desired.

## Additional Hour of Coverage

1 hour, \$250/hour \$250

## Rehearsal Dinner Coverage

1 hour, \$150/hour \$150

## Second Photographer

Quantity: 1 \$900

## 10 x 10 Album Creation

Quantity: 1 \$1,200

## 12 x 12 Album Creation

Quantity: 1 \$1,675


## Parent Album Creation (10 x 10)

Quantity: 1 \$725

"Trash The Dress" (Post Wedding Session)

Quantity: 1 \$850

Don't see what you're looking for below? Just ask! Chances are I can work with you to make it happen or refer you to a trusted vendor who can.



**ALMOST THERE!** 

# Ready to take the next step?

Your love is special and worth investing in, celebrating, and documenting. And while I can't freeze a cherished moment in time, I can help you relive it again and again through beautiful, evocative imagery that makes you smile.

If you're ready to move forward, the next step in the process is to reach out to me and say 'Hi!'
We can schedule a meeting to get to know each other, talk through your options, and find the perfect collection for your love story. I can't wait to get to know you and share in your joy.

Cheers to the start of your forever!

## Here's how to find me!

bridgetQphotography@gmail.com

(508) 340-7471

bridgetQphotography@gmail.com

IG: @bridgetQphoto